. RV. ®	R.V. Institute of Management RVIM Centre for Social Responsibility
	5th Cross,26th Main, Jayanagar 4th 'T' Block, Bangalore 560041 540300 Fax:080-26654920 E Mail: contact@rvim.edu.in Web: www.rvim.edu.in
TITLE OF THE EVENT:	Category : Health
	Date : March 24,2016
WORLD TB AWARENESS DAY	Location : Campus
	Time : 11.00 am
Partnering Institution/Supported by : World Health Organisation (WHO)	
(1110)	
	TOTAL : 126 Students : 4 Staff: 2 Public/Others: 120
Participation breakup Objectives to be achieved	TOTAL : 126 Students : 4 Staff: 2 Public/Others: 120 To create awareness about the spread of the disease and precautionary measures to be adopted especially while coughing
Participation breakup	To create awareness about the spread of the disease and

Student Volunteers:

Yaschitha
Vishal
Sushma
Yogashree

R.V. Institute of Management Bangalore - 560041 <u>Coordinator</u> RVM Centre for Social Responsibility

R.V. Institute of Management

RVIM Centre for Social Responsibility

In-Campus Awareness Programme World TB Day March 24, 2016

Brief Report



Centre for Social Responsibility organized an awareness programme by way of poster display. The purpose of the awareness programme, statistics and the poster of United Nations/World Health Organisation were printed in photocopier machine using attractive colour A4 sheets .Three students from II Semester Section D were part of photo stills(Ms.Sushma A, Ms.Yogashree & Ms.Yaschita also seen Mr.Vishal).

The campaign had a 100 percent reach in campus as all the students viewed the notice board. The paper colour and students photo insert drew attention.

A Good Job being done Congratulations to all those Who were involved in the event 1 203/16

MARCH 24 IS WORLD TB DAY

Today is World TB Day 2016!

World TB Day, falling on **March 24th** each year, is designed to build public awareness that tuberculosis today remains an epidemic in much of the world, causing the deaths of nearly one-and-a-half million people each year, mostly in developing countries. It commemorates the day in 1882 when Dr Robert Koch astounded the scientific community by announcing that he had discovered the cause of tuberculosis, the TB bacillus. At the time of Koch's announcement in Berlin, TB was raging through Europe and the Americas, causing the death of one out of every seven people. Koch's discovery opened the way towards diagnosing and curing TB.

RVIM -CSR

3/24/2016 https://extranet.who.int/sree/Reports?op=Replet&name=%2FWHO_HQ_Reports%2FG2%2FPROD%2FEXT%2FTBCountryProfile&ISO2=IN&LAN=EN&...

India

Population 2014		1 29	5 million
Estimates of TB burden * 2014	Number (thousands)	Rate (per 100 000 p	opulation)
Mortality (excludes HIV+TB)	220 (150-350)	17 (12-27)	
Mortality (HIV+TB only)	31 (25-38)	2.4 (2-2.9)	
Prevalence (includes HIV+TB)	2 500 (1 700-3 500)	195 (131-27	71)
Incidence (includes HIV+TB)	2 200 (2 000-2 300)	167 (156-17	79)
Incidence (HIV+TB only)	110 (96–120)	8.3 (7.4-9.3	3)
Case detection, all forms (%)	74 (70–80)		
Estimates of MDR-TB burden * 2014	New	Retr	eatment
% of TB cases with MDR-TB	2.2 (1.9-2.6)	15 (11-19))
MDR-TB cases among notified pulmonary TB cases	24 000 (21 000-29 000)	47 000 (35 00	0-59 000)
TB case notifications 20	014	New **	Relapse
Pulmonary, bacteriologically confirmed		754 268	124 679
Pulmonary, clinically diagnosed		343 032	112 066
Extrapulmonary		275 502	
Total new and relapse		1 609 547	
Previously treated, excluding relapses		74 368	
Total cases notified		1 683 915	
Among 1 609 547 new and relapse cases: 95 709 (6%) cases aged under 15 years; m	ale:female ratio: 1.9		
Reported cases of RR-/MDR-TB 2014		Retreatment	Total **

Cases tested for RR-/MDR-TB	12 795 (2%)	214 209	(69%	5) 25	5 897
Laboratory-confirmed RR-/MDR-TB cases				2	5 748
Patients started on MDR-TB treatment ***				2	4 073
TB/HIV 2014	All and a second		Nun	nber	(%
TB patients with known HIV status		1	034	712	(61
HIV-positive TB patients			44	171	(4
HIV-positive TB patients on co-trimoxazole preventive	e therapy (CP	T)	41	066	(93
HIV-positive TB patients on antiretroviral therapy (AR	T)		39	800	(90
HIV-positive people screened for TB		1	114	394	
HIV-positive people provided with IPT					
Treatment success rate and cohort	size	(%)	С	ohort
New and relapse cases registered in 2013		(8	38)	1 24:	3 905
Previously treated cases, excluding relapse, registere	d in 2013	(6	66)	17	1712
HIV-positive TB cases, all types, registered in 2013		(7	76)	44	4 027
RR-/MDR-TB cases started on second-line treatment i	n 2012	(4	16)	14	4 051

	343 032	112	066		1998.0 1995
	275 502			-	Prevaler
	1 609 547			-	
	74 368			(Ri	ate per 1
	1 683 915			25 20	
the state of the state of the state					
				15	
ratio: 1.9				10	
Inc. Contractor	Westmetro Incontinue	L.		5	
New	Retreatment		tal **		1990 199
12 795 (2%)	214 209 (69%)		897 748	,	Notified
			073	T	Incidenc
		24	013		niciuence 1
	Numl	her	(%)		á
	1 034 7		(61)	(Nu	umber of
	44 1		(4)		000
e therapy (CPT)	41 0	66	(93)		000
T)	39 8	00	(90)		000
	1 114 3	94			000
				10	000
					2003 2004
size	(%)		hort		HIV-posi
	(00)	243			on CPT
d in 2013	(66)	171			ON OF I
	(76)		027	-	
n 2012	(46)		129	Т	reatmen
12	(32)	211013	125	10	0
	annon march and a source of the	1		8	
				6	


Laboratories 2014	
Smear (per 100 000 population)	1.0
Culture (per 5 million population)	0.3
Drug susceptibility testing (per 5 million population)	0.2
Sites performing Xpert MTB/RIF	121
Is second-line drug susceptibility testing available?	Yes, in counțry
Financing TB control 2015	
National TB programme budget (US\$ millions)	261
% Funded domestically	46%

% Funded domestically	
% Funded internationally	
% Unfunded	

XDR-TB cases started on second-line treatment in 201

* Ranges represent uncertainty intervals ** Includes cases with unknown previous TB treatment history *** Includes patients diagnosed before 2014 and patients who were not laboratory-confirmed as having RR-MDR-TB


Tuberculosis profile



- Mortality (excludes HIV+TB)

(Rate per 100 000 population)

40 200 1998 2002 2006 2010



-						
7						-
	-	~	-			1
990	1994	1998	2002	2006	2010	

patients)



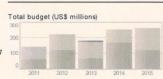
itive TB patients - on ART

nt success rate (%)

~ 80 40 20 1985 1987 1999 2001 2003 2005 2007 2009 2011 Retreatment

New - New and relapse - Retreatment, excluding

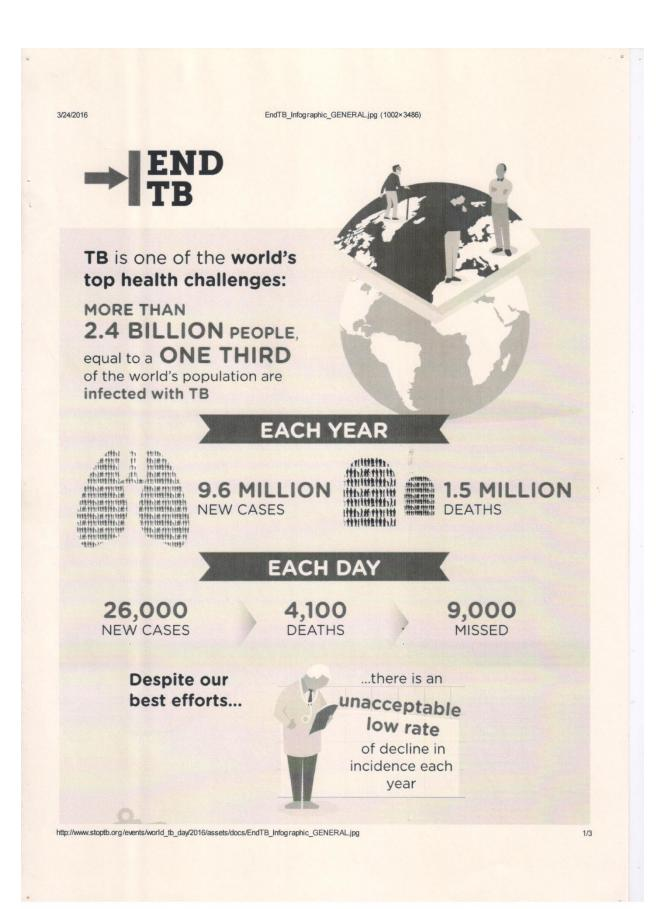
relapse - HIV-positive - RR-/MDR-TB - XDR-TB



Funded domestically _____ Funded internationally Unfunded

https://extranet.who.int/sree/Reports?op=Replet&name=%2FWHO_HQ_Reports%2FG2%2FPROD%2FEXT%2FTBCountryProfile&ISO2=IN&LAN=EN&outtyp... 1/2

54% 0%



The TB Awareness Day was organized from the information and call for awareness provided by World Health Organization (WHO)

To view the website

Use Link: https://www.who.int/tb/en/