

RASHTREEYA SIKSHANA SAMITHI TRUST R V INSTITUTE OF MANAGEMENT CA 17, 26 Main, 36th Cross, 4th T Block, Jayanagar

Bengaluru, Karnataka 560 041



	CEP				
and a property of the second sec	on				
Descriptive Analyti	cs and Data Visualization Using Tableau				
Date: 1st Feb to 5th Feb 2021 Venue: Zoom webinar					
Time: 11 am to 1 pm	Event : Webinar				
No. of Participant: 41	Event Coordinator: Dr. Santhosh M Prof. Reddy Prof Dileep Prof. Priya Jain Prof. Vandana Gablani				
and the second s	Prof. Shreya Shankar				
To Discover new ways of analyzing data, th	be transformed by cleaning, splitting, pivoting, and merging techniques arough various features in-built within Tableau.				
To Gain an understanding on how data can To Discover new ways of analyzing data, th To Create personalized, dynamic visualizati To Develop interactive dashboards using ac To Learn to publish and share dashboards a To Understand how to establish connection	be transformed by cleaning, splitting, pivoting, and merging techniques arough various features in-built within Tableau. ions through parameters ations and Explore good design practices for dashboards and manage permissions to your published data. with data and perform various data preparation steps for visualizing it.				
To Gain an understanding on how data can To Discover new ways of analyzing data, th To Create personalized, dynamic visualizati To Develop interactive dashboards using ac To Learn to publish and share dashboards a To Understand how to establish connection Get an extensive hands-on expertise on vari	be transformed by cleaning, splitting, pivoting, and merging techniques arough various features in-built within Tableau. ions through parameters ations and Explore good design practices for dashboards and manage permissions to your published data. with data and perform various data preparation steps for visualizing it.				
To Gain an understanding on how data can To Discover new ways of analyzing data, th To Create personalized, dynamic visualizati To Develop interactive dashboards using ac To Learn to publish and share dashboards a To Understand how to establish connection Get an extensive hands-on expertise on vari	be transformed by cleaning, splitting, pivoting, and merging techniques arough various features in-built within Tableau. ions through parameters ations and Explore good design practices for dashboards and manage permissions to your published data. with data and perform various data preparation steps for visualizing it.				
To Gain an understanding on how data can To Discover new ways of analyzing data, th To Create personalized, dynamic visualizati To Develop interactive dashboards using ac To Learn to publish and share dashboards a To Understand how to establish connection Get an extensive hands-on expertise on vari Agenda/Flow of the Event	be transformed by cleaning, splitting, pivoting, and merging techniques arough various features in-built within Tableau. ions through parameters ations and Explore good design practices for dashboards and manage permissions to your published data. with data and perform various data preparation steps for visualizing it.				
To Gain an understanding on how data can To Discover new ways of analyzing data, th To Create personalized, dynamic visualizati To Develop interactive dashboards using ac To Learn to publish and share dashboards a To Understand how to establish connection Get an extensive hands-on expertise on vari Agenda/Flow of the Event 1st Feb- Introduction to Data Analytics a	be transformed by cleaning, splitting, pivoting, and merging techniques arough various features in-built within Tableau. ions through parameters ations and Explore good design practices for dashboards and manage permissions to your published data. with data and perform various data preparation steps for visualizing it. ious tips and tricks with Tableau.				
To Gain an understanding on how data can To Discover new ways of analyzing data, th To Create personalized, dynamic visualizati To Develop interactive dashboards using ac To Learn to publish and share dashboards a To Understand how to establish connection Get an extensive hands-on expertise on vari Agenda/Flow of the Event 1 st Feb- Introduction to Data Analytics a 2 nd Feb- Sorting and Filtering data in Ta	be transformed by cleaning, splitting, pivoting, and merging techniques arough various features in-built within Tableau. ions through parameters ations and Explore good design practices for dashboards and manage permissions to your published data. with data and perform various data preparation steps for visualizing it. ious tips and tricks with Tableau.				
To Gain an understanding on how data can To Discover new ways of analyzing data, th To Create personalized, dynamic visualizati To Develop interactive dashboards using ac To Learn to publish and share dashboards a To Understand how to establish connection Get an extensive hands-on expertise on vari Agenda/Flow of the Event 1 st Feb- Introduction to Data Analytics a 2 nd Feb- Sorting and Filtering data in Ta	be transformed by cleaning, splitting, pivoting, and merging technique prough various features in-built within Tableau. ions through parameters stions and Explore good design practices for dashboards and manage permissions to your published data. with data and perform various data preparation steps for visualizing it. ious tips and tricks with Tableau. and Data Visualization. Explanation of ETL in Tableau. ableau, Time Series Analysis, Creating Dashboards ableau, Creating Interactive Dashboards and stories in Tableau.				

Outcome Achieved/ Attained:

- Mr. Amit on the first day of program set the pace by letting the participants know about the basic concepts of tableau. He also told the participants about data visualization and data analytics and the capabilities of data analytics. He also discussed about the different types of Tableau.
- On the second day Mr. Amit explained the sorting techniques and then he explained the color coding and calculated fields concept. He also took up various types of analysis description such as Time

series analysis, Geographical analysis, sub category analysis. Towards the end of second day's session Mr. Amit explained the concept of creating dashboards and saving the work on Tableau public.

• Third day session was about creating bins, parameters, heat maps. Mr. Amit took the bank dataset and he explained how regional analysis, gender analysis, age analysis etc. can be done on it. He ended the session by explaining the concept of interactive dashboards and story creation in tableau.

- In fourth session Mr. Amit explained JOINS and how to implement them in tableau. He also explained the concept of data blending, dual axis charts, pareto analysis, word cloud and funnel charts.
- On the last day of CEP Mr. Amit gave the insights about establishing the connection of tableau with SQL Server and R. He also explained the concepts of groups and sets in tableau. He ended the session with taking up the concepts of boxplot, clustering and fitting the trend line on charts.

Feedback & Coordinator Comment:

The entire program was very well received by all the participants. All the participants appreciated the program and were happy to have deeper knowledge and hands-on experience on visualization using Tableau.

Event Coordinator(s)	Director
Prof. Priya Jain	Dr. Purushottam Bung
Prof. Nagasubba Reddy N N Jost	
Prof. Dileep	
Dr. Santhosh M Wtaw	
Prof. Shreya Shankar	
Prof. Vandana Gablani	

Ref: 337/RVSM/MBA/2020-2021

From,

Date: Jan 11, 2020

Prof. Priya Jain, Assistant Professor Department of Finance R V Institute of Management, Bangalore.

To The Director R V Institute of Management, Bangalore.

Respected Sir

Subject: Proposal to conduct 5 day online CEP on Descriptive Analytics and Data visualization using Tableau.


With reference to above subject Business Analytics team wish to conduct a 5 day CEP on Data Visualization Using Tableau from 1st Feb to 5th Feb 2021. Resource person for the Program would be Mr. Amit Goyal, Team Lead, Paytm, New Delhi. Please find below the detailed budget for the program. I request you to please do the needful.

Date

Sl. No	Details		
	Total Expenses		
1	Honorarium to Resource people and memento to the team	30000	
2	Brochure, promotional expenses and others	1000	
	Total expenses	31000	
	We are expecting around 100 participants (50 students and 50 faculties). Through which we are going to raise Rs 35000	35000	
	(50 * 200 + 50*500)		
	Expected net surplus	4000	

For your kind consideration and approval.

Thank you	-Jonwarded to	Honorary Secy Sir, RSST
Yours sincerely		expenditure is 6.31000.00 and
Team	me are expectivy	to raise revenue of 6.35000.0
51KSHRuginess Analytics	through registrations.	e ablema
UN0:2735 35	for your kind	consideration of approval.
Date: 12:1:21 =		AL IL TIM
Ad + ISNO Ale + PJ J		





KEY SPEAKER

Mr. Amit Goyal Team lead Paytm

MODERATOR

Dr. Purushottam Bung Professor & Director R V Institute of Management



Registration Link: https://forms.gle/sX6MYK5mACHhThVQA

Payment Details

■₹ 500 for Faculty Members / Industry persons/ Research Scholars ■₹ 200 for students

Director RV Institute of Management

If Bank Transfer

Name Bank Name A/C No. IFSC Code MICR Code

 ame
 ICICI Bank, 9th Block Branch

 .
 029901002291

 ode
 ICIC0000299

 Code
 560229022

For further clarification please contact:

© Dr. Santhosh +91 9739945333

© Prof. Nagasubba Reddy +91 7892533601

- © Prof. Priya Jain +91 9108300728
- © Prof. Shreya Shankar +91 9480865702
- 🖾 businessanalyst.fdp@gmail.com

For Google Pay/ Phone Pay/ BHIM UPI Transfer



- E-certificates will be provided to all the registered participants Zoom Link will be sent to the participants through email.
- © Prof. Dileep S +91 8553276869
- © Prof. Vandana Gablani +91 9999642874

Brief profile of the speaker

Mr. Amit Goyal, Team Lead- Data Analytics, Paytm



- Mr. Amit has over 10 years of experience in the Analytics and Reporting, with wide variety of experience in Business Applications in Telecom, Finance, Supply Chain ,Retail Industry and Staffing industry.
- He is experienced in Team handling, sharing feedbacks and creating training programs for new joiners.
- Mr. Goyal has extensive Hands-on experience in automation of reports using VBA.
- Experienced in developing Analytical and BI solutions for clients of various domains
- Responsible for creating proposals and POC's for new clients
- Experience in creating Dashboards using Power BI, Tableau
- Experience in statistical tools like R and SAS
- He Leads Centre of Excellence team for Visualization at The Smart Cube

Rashtreeya Sikshana Samithi Trust

R V Institute of Management

IT Orientation Programme - Time: 2.00pm - 3.30 pm

SI.NO	Date	Topic	Resource person
1	18.01.2021	Zoom EtiquettesQuicklrn Student Module	Prof. Vandana Gablani
2	19.01.2021	 Google search Qoura How to add signature in your Email, Creating email group, Email Etiquttes Difference between Cc and Bcc 	Prof. Shreya Shankar
3	20.01.2021	DSPACEEBSCO	Prof. Nagasubba Reddy
. 4	21.01.2021	Jgate PlusCapitaline	Prof. Nagasubba Reddy

NN

Prof. Nagasubba Reddy

00

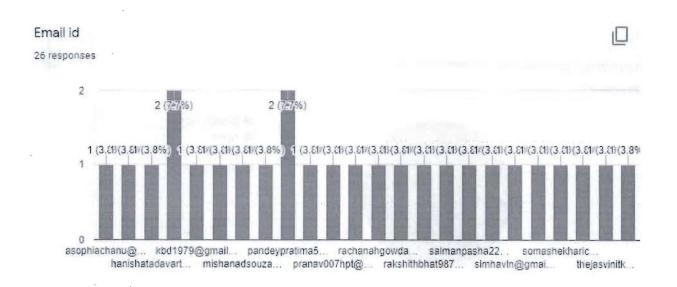
Prof. Vandana Gablani

Prof. Shreya Shankar

Director

				and the second second				
0	Email Address	Name	Designation	Institute / Organisation	City	State	Mobile Number	
	1 shivanimehta.4296@gmail.com	Shivani Mehta	Student	University of East Anglia	Chiplun	Maharashtra	9356790885	
	the second s			Dept. of Business Administration,				
	2 somashekharic@vvce.ac.in	Dr. Somashekhar I C	Assistant Professor	Vidyavardhaka College of Engineering Department of Management Studies,	MYSURU	KARNATAKA	09141306148	
	3 drhemapatil.vtu@gmail.com	Dr. HEMA PATIL	ASSOCIATE PROFESSOR	VTU PG Centre,	MYSURU	Karnataka	7829568999	
	4 priya09021999@gmail.com	Priyadharshini N	Student	Amity Global Business School	Chennai	Tamil Nadu	9444249134	
	s asophiachanu@gmail.com	Arambam Sophia	Assistant Professor	Manipur University PUNE INSTITUTE OF BUSINESS	Imphal	Manipur	9436225949	
	s arzina20@gmail.com	ARZINA KARIM	Student	MANAGEMENT Chandragupt Institute of Management	PUNE	MAHARASHTRA	7600189451	
	7 ranjanikumari2011@gmail.com	Ranjani Kumari	Research Scholar	Patna	Patna (Bihar)	Bihar	8877442450	
	s mmeerababu@gmail.com	Meera b	Hod	Sirc	Bengaluru	Karnataka	9916875501	
	s khattarvrinda@gmail.com	Vrinda Khattar	Fellow Student	NITIE	Mumbai	Maharashtra	9833939125	
	10 prathimanataraj@gmail.com	Prathima V G	Assistant professor	BNM Institute of Technology	Bengaluru	Karnataka	+919845458055	
	11 muhmmedmaheen@gmail.com	V Mohammed Maheen	Student	Amity Global Business School	Chennai	Tamil Nadu	+919600123019	
	n monimineumaneen@gmail.com	v wonannied waneen	Student	Dayananda Sagar Academy of Technology and Management	Chennal	Tanin Nauu	+919600123019	
	12 simhavln-mba@dsatm.edu.in	SIMHA VLN	Asst. Professor	(DSATM)	Bengaluru	Karnataka	0440055560	
	13 rajesh.efpm1802@gmail.com	Rajesh Gupta	Student	IIM Kashipur	Kashipur	Uttarakhand	9448855660 9316457097	
	14 rajesh.handa@iar.ac.in	Dr.Rajesh Handa	Assistant Professor	Institute of Advanced Research	Gandhinagar	Gujarat	9924208937	
	15 abhaypai2919@gmail.com	ABHAY PAI	Student	RV Institute of Management	Bangalore	karnataka	7483898039	
	16 bhavanivishwakarma2@gmail.com	Bhavani Vishwakarma	MBA	RVIM	Bidar	Karnataka	9008927345	
		Rakshith S	MBA student	R V institute of management	Bengaluru	Karnataka	+919480639285	
	17 rakshithsrinivas21@gmail.com 18 surajap112@gmail.com	Suraj G S	Student	RVIM	Bengaluru	Karnataka	9206776421	
	19 shivuch2101@gmail.com	SHIVAKUMAR CH	STUDENT	RVIM	RAICHUR	KARNATAKA	9686493173	
	20 mishanadsouza4@gmail.com	Mishana Motesh Dsouza	Student-MBA	RVIM	Belgaum	Karnataka	7204490439	
	21 kabhilash2014@gmail.com	Abhilash K	Student	RV institute of management	Bangalore	Karnataka	8123719887	
	22 kbd1979@gmail.com	Krishna Bihari Dubey	Assistant Professor	ABESIT, Ghaziabad	Ghaziabad	Uttar Pradesh	9899854103	
				FCIT IN RABIGH KING ABDULAZIZ				
	23 HASHMI.ARSHAD80@GMAIL.COM	DR ARSHAD HASHMI	ASSISTANT PROFESSOR	UNIVERSITY, JEDDAH SAUDI SAINT GEORGE COLLEGE OF	RABIGH	MAKKAH	9.66542E+11	
	24 rrgondkar@gmail.com	DR RAJU R GONDKAR	DIRECTOR	MANAGEMENT AND SCIENCE	BANGALORE	Karnataka	09341101680	
	24 Ingonukar@gmail.com	DR RAJU R GUNDRAR	DIRECTOR	Dayananda Sagar Academy of	DANGALONE	Namalaka	09341101660	
				Technology and Management				
	25 simhavln-mba@dsatm.edu.in	SIMHA VLN	Asst. Professor	(DSATM)	Bengaluru	Karnataka	9448855660	
	26 rubina.mujib7@gmail.com	Rubina afreen	Student	RVIM	Bangalore	Karnataka	9663696294	
	27 pandeypratima55@gmail.com	Dr Pratima Pandey	Associate Professor & HOD, MBA	RJS Institute of Management Studies	Bangalore	Karnataka	9620618850	
	28 princessfredy42@gmail.com	Fredisha K Maben	Student	RV institute of management	Uttar Kannada	Karnataka	+918971402172	
	29 pannagahnhedse@gmail.com	Pannaga H N	Senior associate	City union bank	Chikkamaglure		07204878821	
	30 arunachelva@gmail.com	Aruna A S	Student	REVA University	Bangalore	Karnataka	8296047330	
	31 gowthamkashyap2015@gmail.com	Gowtham V	Tax Associate 2	PWC	Bangalore	Karnataka	07411196322	
	32 pratiksinha44u@gmail.com	Pratik	Student	RV Institute of Management RV Institute of Management	BANGALORE	Karnataka	8604747823	
	33 timmareddy834@gmail.com	Timmareddy	Student	Bangalore	Bangalore	Karnataka	8746006146	
	34 chandrika14krishnan@yahoo.in	Chandrika Krishnan	Assistant Professor	BNM INSTITUTE OF TECHNOLOGY	Bangalore	Karnataka	9632684691	
	35 mohan@hrnetindia.com	Mohanadoss B	Consultant	HR NET CONSULTANT PVT LTD	HYDERABAD	TELANGANA	8008558574	
	36 anoop.mse@gmail.com	Anoop Tiwari	Research Consultant	Insight Development Consulting Group	New Delhi	Delhi	9650387090	
	37 mrichardMTECH2020@ced.alliance.edu.in	Richard Martin	Student	Alliance University	Bangalore	Karnataka	9886543524	
	36 rachanahgowda1998@gmail.com	Rachana H Gowda	Student	RVIM	Shimoga	Karnataka	837371816	
	39 aishwaryasham12@gmail.com	Aishwarya.s.k	student	RVIM	Bangalore	karnataka	8494953292	
	40 rahulpyalavatti@gmail.com	Rahul Yalavatti	Student	R V Institute of Management	Bangalore	Karnataka	9482894792	





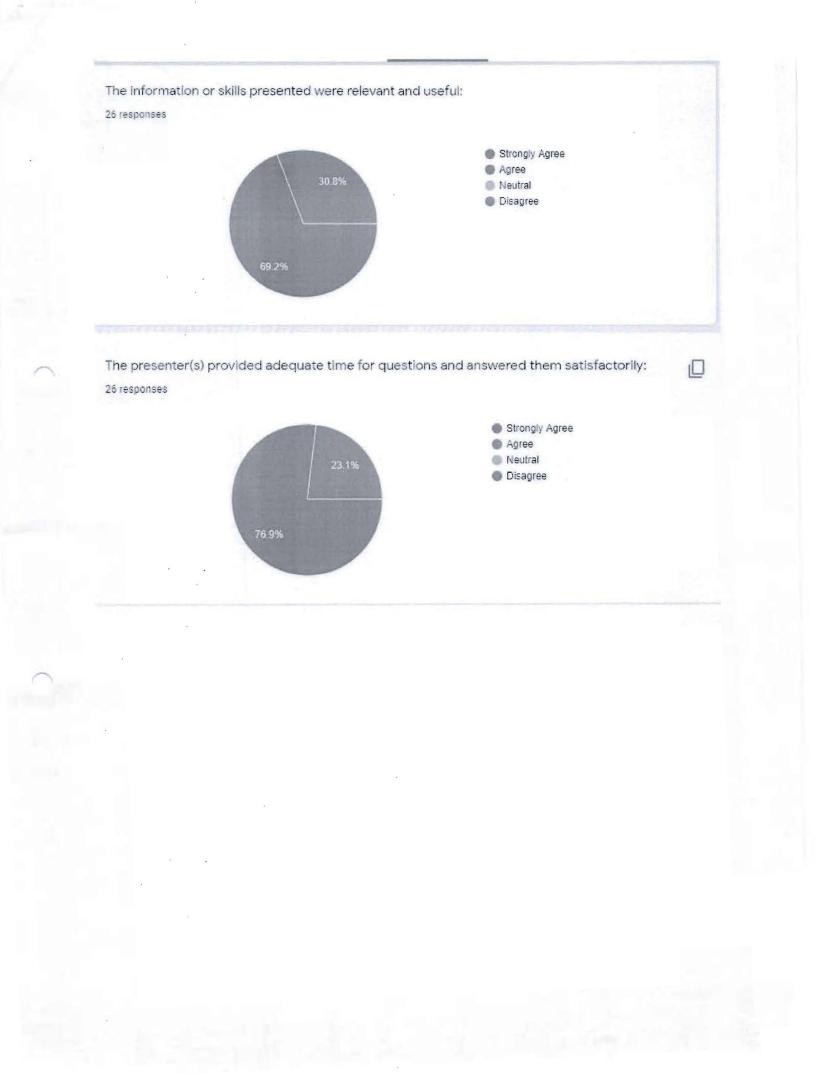
÷

·

·

.

.





Director RVIM <director.rvim@rvei.edu.in>

appreciation

1 message

Pratima Pandey cpandeypratima55@gmail.com>
To: director.rvim@rvei.edu.in

6 February 2021 at 12:08

Sir,

Very informative session. Kindly conduct this type of CEP in future also.

ж.

Regards, Dr Pratima Pandey Associate Professor RJS Institute of Management Studies Koramangala, Bangalore



Soft Send O Sillen on 6/2/21



Approved by AICTE, New Dentil Accredied by NAAC with "Ac grade. Affiliated to Benghiers

RV Institute of

Go, change the world Rashtreeya Sikshana Samithi Trust

R V Institute of Management

CA 17, 36th Cross, 26th Main, 4th 'T'Block, Jayanagar, Bangalore – 560 041 Ph: 080-26547048 Fax: 26654920; URL: rvim.edu.in Email: contact.rvim@rvei.edu.in



This is to certify,

N.Nagasubba Reddy

has successfully participated in the CEP on "Descriptive Analytics and Data Visualization Using Tableau" held by R V Institute of Management, Bangalore from 1st to 5th February, 2021.

Dr. Purushottam Bung Professor and Director R V Institute of Management